

Bullwip

Deployment Guide & Timeline

- info@bullwip.co.uk
- www.bullwip.co.uk



Bullwip





Step 2: Proposal

We will develop a clear implementation plan, including timelines, training for staff, and a strategy for integrating the software into existing workflows.

We can then agree T&Cs.



Step 4: Go-Live

User Acceptance Testing (UAT) and go live in production environment.



Step 1: Request Demo & Pricing

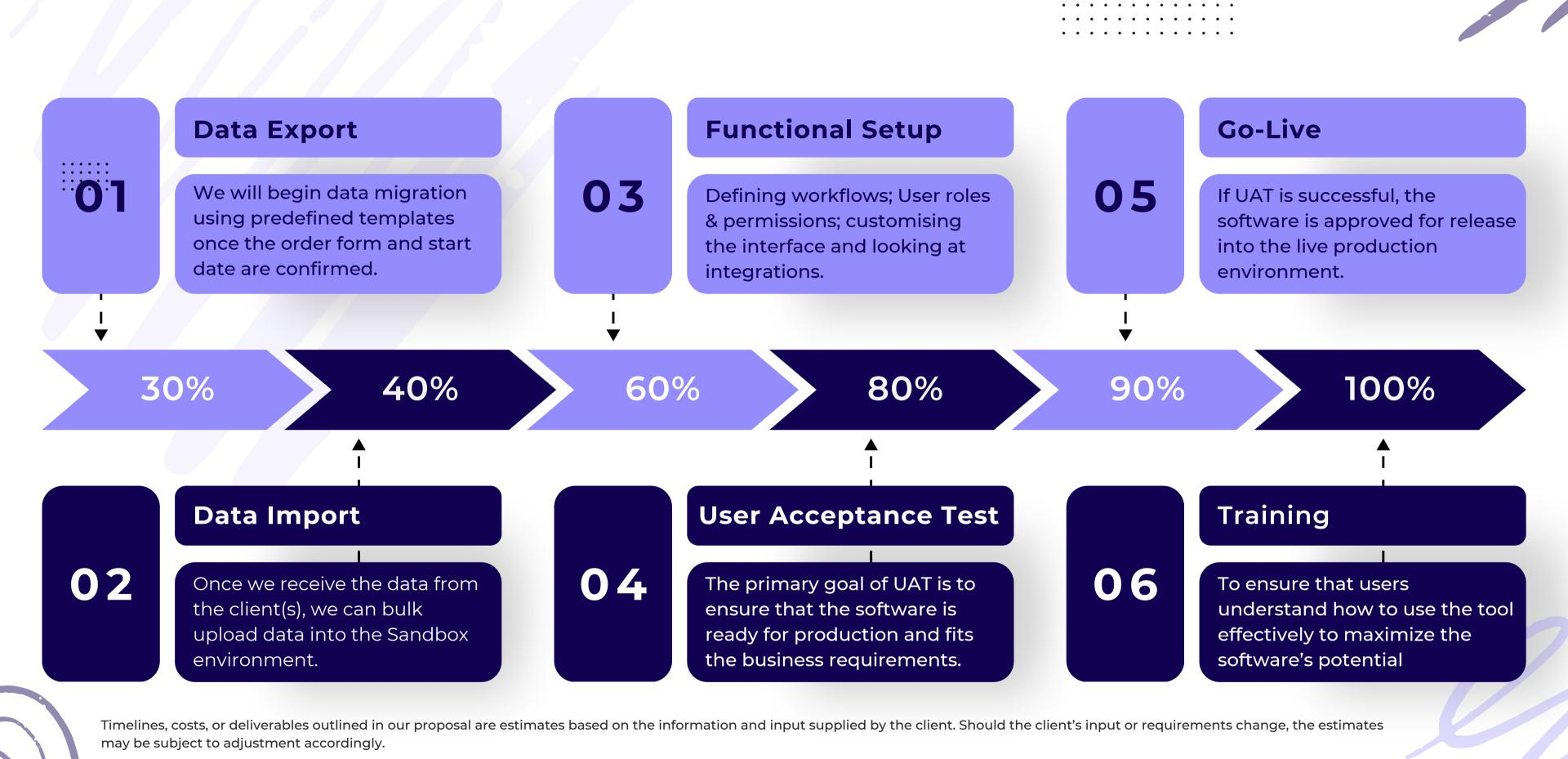
Test features and functionalities that are crucial to meet your objectives. We will provide a competitive quotation based on number of units and any other one-off setup costs. Visit www.bullwip.co.uk to register.



Step 3: Data Migration & Functional Set Up

Security configurations, data mapping, data cleansing, validation, and testing to ensure that all data is accurately and securely transferred without loss or corruption.





Bulwip